

### Application areas

Ideal in combination with E-compact instant water heater

- > Kitchen sink
- > Touch-free warm water supply





# Sensor tap

### **EKE**

# Product information



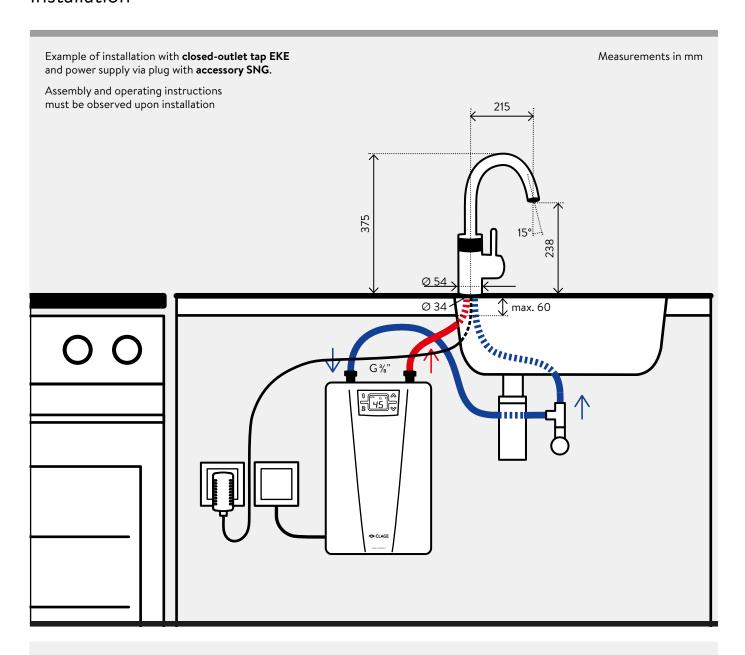
	<b>☆</b>
	EKE
Part number:	1100-04235
Type:	closed-outlet
Energy supply battery [6 Volt Lithium CRP 2]:	Accessory: 89516 BBW
Energy supply power supply unit [1~/N/PE 230 V AC / 6 V DC]:	Accessory: 89484 SNG
Tap (surface material):	Brass chromed, polished
Maximum operating pressure [bar]:	0.3 – 10
Water connections (thread connections):	G 3/8"
Hot water temperature [°C]:	max. 80
Flow rate single lever mixer [I/min]:	ca. 11
Flow rate sensor [I/min]:	ca. 5
Water follow-up time [s]:	1 (adjustable 0,1–10)
Continuous running-in time [min.]	2 (adjustable 0,5 – 20)
Strainer [mm]:	0.5 mesh size
Standards, norms:	DIN EN 200, CE
Spout [cm]:	21.5
Dimensions (high) [cm]:	37.5

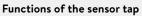
#### Description

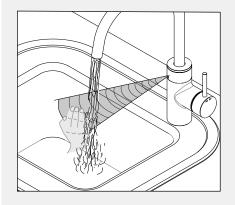
- > Sensor tap for the kitchen sink with lateral operating lever
- > An infrared touch-free sensor (automatic setting) with magnetic valve turns the water on without contact
- > Mixing device for continuous temperature regulation
- > Tap water with maximum flow via lateral operating lever
- > Closed-outlet construction for pressure resistant instant water heaters
- > Temporary-off for cleaning and continuous-on for filling selectable
- > Activatable hygienic rinse (automatic rinse every 12 or 24 hours)
- > Power supply either with battery 6 Volt Lithium CRP 2 (service life approx. 4 years) or with power supply unit 1~/N/PE 230 V AC / 6 V (both options available separately as accessories)
- > Flexible connecting hose % inch  $\times$  35 cm
- > Connectable to water management system via optional CNX controller
- > Without pop-up waste

# Sensor tap **EKE**Installation

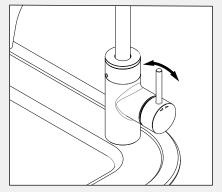




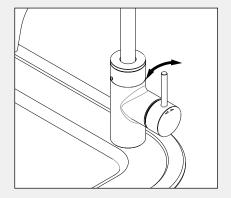




Water automatically on / off



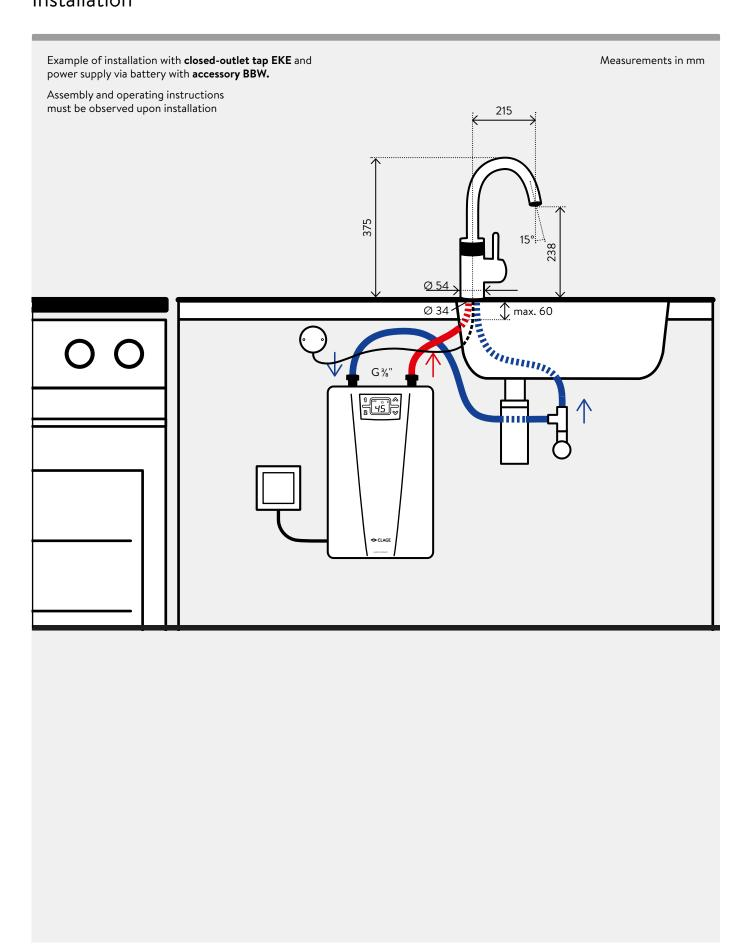
Water manually on / off



Temperature setting at the lateral lever

# Sensor tap **EKE**Installation









#### Battery box BBW

Accessories for sensor tap for energy supply: Waterproof battery box including battery 6 V Lithium CRP 2. Cable length approx. 10 cm,  $\varnothing$  6 cm

**BBW:** Part no. 89516



## Power supply unit SNG

Accessories for sensor tap for energy supply: Power supply unit  $1\sim/N/PE~230~V~AC/6~V~DC$ . Cable length approx. 70 cm

**SNG:** Part no. 89484