

Application areas

Ideal in combination with E-mini instant water heater

- > Public washroom facilities
- > Touch-free warm water supply









	÷		 	
	AEB	AEB-C	AEN	AEN-C
Part number:	1100-04250	1100-04260	1100-04255	1100-04265
Type:	open-outlet	closed-outlet	open-outlet	closed-outlet
Energy supply battery [6 Volt Lithium CRP 2]:	with battery	with battery		
Rated current power supply unit [1~/N/PE 230 V AC / 6 V DC]:			with PSU	with PSU
Tap (surface material):	Brass chromed, polished			
Maximum operating pressure [bar]:		0,3-10		0,3 – 10
Water connections (thread connections):	G ¾"			
Hot water temperature [°C]:	max. 80			
Flow rate [I/min]:	ca. 2 - 6			
Water follow-up time [s]:	1 (adjustable 0,1-10)			
Continuous running-in time [min.]	2 (adjustable 0,5 – 20)			
Strainer [mm]:	0,4 mesh size			
Noise class:	ı			
Standards, norms:	DIN EN 200, DVGW/SVGW			
Spout [cm]:	11,0			
Dimensions (high) [cm]:	13,3			

Description

- > Sensor tap for hygienic, energy efficient hand washing
- > An infrared touch-free sensor (automatic setting) at the tap turns the water on and off
- > Mixing device for continuous temperature regulation
- > Open-outlet construction for pressureless instant water heaters: AEB, AEN
- > Closed-outlet construction for pressure resistant instant water heaters: AEB-C, AEN-C
- > Modular monoblock without base
- > Temporary-off for cleaning and continuous-on for filling selectable
- > Activatable hygienic rinse (automatic rinse every 12, 24 or 48 hours)
- > Energy supply by battery 6 Volt Lithium CRP 2: AEB / AEB-C
- > By power supply unit $1\sim /N/PE~230~V~AC~/~6~V~DC$: AEN/AEN-C
- > Flexible connecting hose % inch \times 35 cm to the angle valve and % inch \times 50 cm to the appliance
- > Without pop-up waste

AED (-C) / AEIN (-V

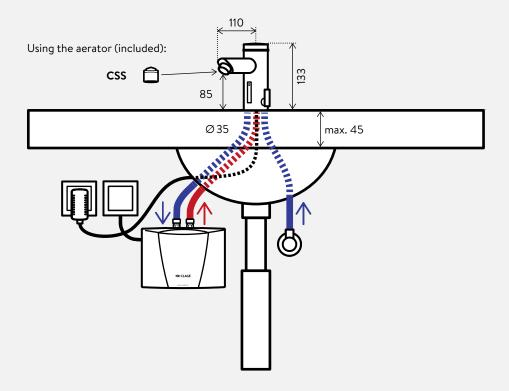


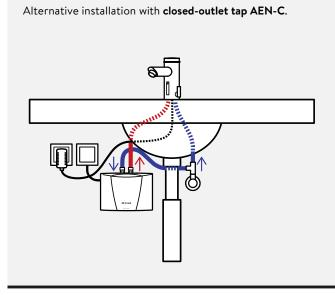
Installation

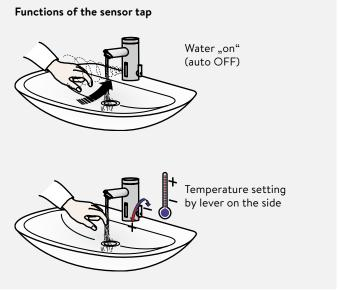
Example of installation with open-outlet tap AEN.

Measurements in mm

Assembly and operating instructions must be observed upon installation







Sensor tap

AEB(-C)/AEN(-C)

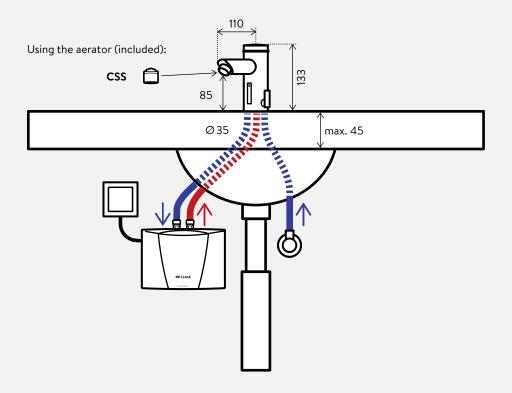
Installation

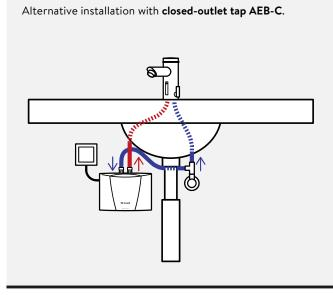



Example of installation with **open-outlet tap AEB.**

Assembly and operating instructions must be observed upon installation

Measurements in mm







Accessories





Aerator CSP 3 for AEN-C and AEB-C, Aerator CSS for AEN and AEB (included)

The aerator at the tap supports the energy- and water-saving operation of the compact instant water heater. The new special CSP aerators mix air into the water and thus create a uniform water stream that does not splatter but softly cascades down.

Aerator insert for tap adapter M 22/24 at the tap

CSP 3 (< 21/min): Part no. 0010-00421 CSS (< 3,51/min): Part no. 0010-00504